
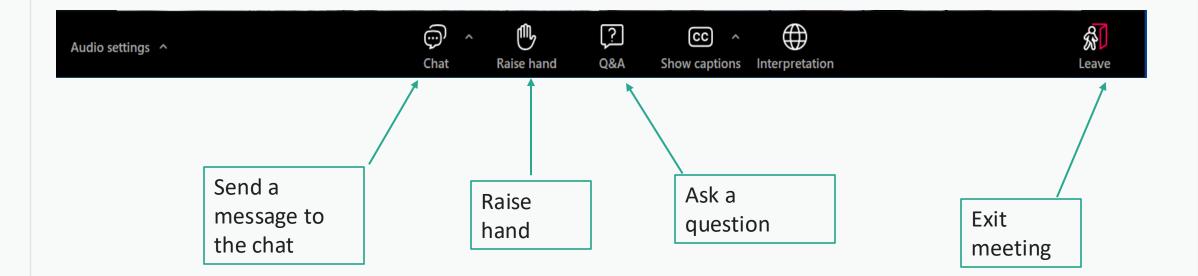


Regional Oversight Committee Meeting

October 9, 2024







Please note: Zoom Interpreting does <u>NOT</u> work if: Your app is not updated You are using a Chromebook You are calling into the meeting

Nota: La interpretación por Zoom <u>NO</u> funciona si: Su apliación no está actualizada Está usando un Chromebook Llamó al número para ingresar a la reunión



LAPTOP, COMPUTER (MAC OR PC) COMPUTADORA PORTÁTIL, COMPUTADORA (MAC O PC)

Computer: select the globe Computadora: seleccione el globo



Put a check mark on your preferred language Ponga una palomita en su idioma de preferencia




IPHONE OR ANDROID IPHONE O ANDROID

If you do not see the "..." lightly tap the screen Si no ve los ... toque ligeramente su pantalla

Please click Done Haga un click en Done/Finalizar







AGENDA ITEM 3:

| Member | Expertise | Affiliation |
|--------------------------|---|--|
| Belinda Faustinos, Chair | Community Investment Benefits, Nature- Based Solutions | NGO (retired) and State Agency Executive |
| Diana Tang, Vice Chair | Water Quality | City of Long Beach |
| Maria Mehranian | Water Quality, Water Supply | Cordoba and Former LA Regional Water Quality Control Board Chair |
| Charles Trevino | Water Supply | Upper San Gabriel Valley Municipal Water District |
| Lauren Ahkiam | Community Investment Benefits | LAANE (Los Angeles Alliance for a New Economy) |
| Kristine Guerrero | Water Quality | League of California Cities |
| Barbara Romero | Water Quality, Community Investment Benefits, Nature-Based Solutions | City of Los Angeles |
| Mark Gold | Water Quality, Water Supply | Natural Resources Defense Council |
| Diana Mahmud | Water Supply, Community Investment Benefits | Former City Councilmember, City of South Pasadena |
| Carl Blum | Water Quality, Water Supply | LA County Flood Control District (non-voting member) |
| Norma Camacho | Water Quality | Chair of the LA Regional Water Quality Control Board (non-voting member) |

Meeting Purpose

Safe, Clean Water Program Regional Oversight Committee Purpose:

High-level review and assessment of the implementation of the Safe, Clean Water Program (SCWP) to help ensure that Program Purposes and Goals are met.

Agenda Review:

- 1. Welcome and Introductions
- 2. On-line and Spanish Language Participation Information
- 3. Roll Call
- 4. Agenda Review and Meeting Purpose
- 5. Ex Parte Communication Disclosures
- 6. Approval of September 11, 2024, Meeting Minutes
- 7. Public Comment Period

Meeting Purpose:

Facilitated ROC discussion about the SCWP Municipal Program, including a summary to date, current and potential efforts to build upon the ROC Biennial Report, and integration with the Regional Program and Watershed Planning.

- 8. Discussion Item: SCW Program Municipal Program
- 9. Voting Items
- 10. ROC Member Updates
- 11. Program Administration & Biennial Report Updates
- 12. Items for Next Agenda / 6-month look-ahead
 - Regional Program Reporting
 - Scientific Studies Review and Discussion
- 13. Meeting Adjourned



AGENDA ITEM #8

Municipal Program

SAFE CLEAN WATER PROGRAM Regional Oversight Committee Meeting October 9, 2024



Handbook for Municipalities



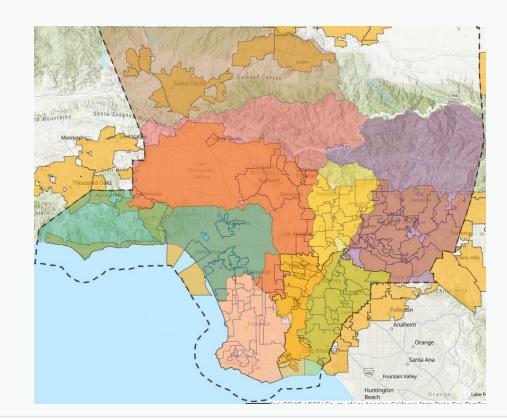
What We're Covering Today

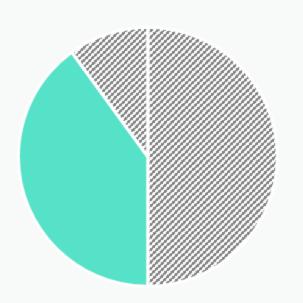
- Purpose & Trajectory of SCWP Municipal Program
- Overview of SCWP Municipal Program
- ROC's Role
- Municipal Program Reporting up to FY22-23
- Findings & Observations
- Next Steps for Adaptive Management of Municipal Program



Overview for Municipal Program

- Address local stormwater and urban runoff challenges and opportunities
- Approximate Annual SCWP Tax revenue for Municipal Program: \$111.5M





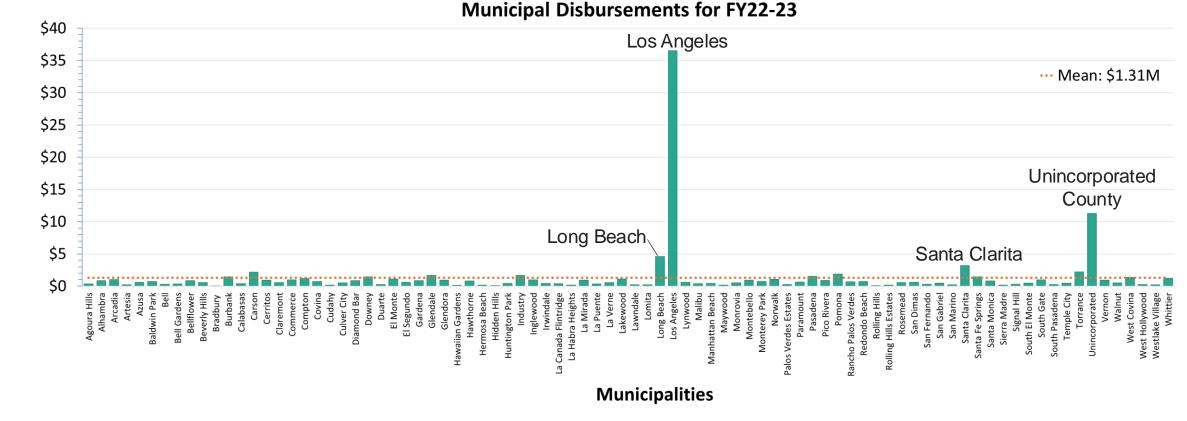
40% of SCWP Tax Collection is allocated to 86 Municipalities (proportionately based on how much each municipality contributed to the SCW Program) to implement, operate & maintain, and administer Projects and Programs to achieve SCWP Goals



Distribution of Municipal Program FY22-23 Funds

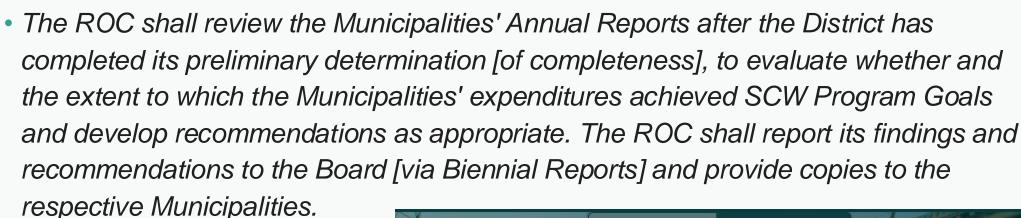
- Max: \$36.5M (City of Los Angeles)
- Min: \$0.054M (City of Bradbury)

- Mean: \$1.3M
- Median: \$0.6M



ROC's Role

Ordinance (18.06.D.4)



SCWP Reporting Repository: https://portal.safecleanwaterla.org/ scw-reporting/reports

| V | | | Regio | onal Program | Municip | oal Program | The second | |
|---|--------------|--------------|-------|--------------------|---------------------|-------------|-------------|-----------|
| | | Municipality | | uual Report 🗶 👻 | FY22-23 | × • | Clear All F | ilters |
| | | | | Use dropdowns abov | ve to filter this t | able: | | |
| | | | | (1 2 | 3 4 | > | | |
| | Municipality | | | Document Type | | Fiscal Year | | Downloads |
| | West Covina | | | Annual Report | | FY22-23 | | Download |
| | Claremont | | | Annual Report | | FY22-23 | | Download |
| | Irwindale | | | Annual Report | | FY22-23 | | Download |
| | San Dimas | | | Annual Report | | FY22-23 | | Download |

Safe, Clean Water Program



Municipal Program FY22-23 Reporting Timeline

- Each Municipality shall prepare, prior to the start of that Municipality's fiscal year, a plan for how SCWP funds be will used in the ensuing fiscal year per 18.06.B
- Each Municipality shall prepare and submit an annual report to the District, not later than six months after the end of that Municipality's fiscal year per 18.06.D
- Key data for FY22-23 (July 1st, 2022 June 30th, 2023), the first FY beyond the Biennial Report:



Municipal Program Eligible Activities

• Projects

- Feasibility/design/construction activities
- Includes new projects/infrastructure, as well as retrofits, upgrades (e.g., trash capture)
- Includes smaller, distributed and regional projects
- Programs
 - e.g., watershed coordination/studies, water quality compliance programs, street sweeping, stormwater system cleaning, landscaping, etc.
- Operations & Maintenance
- Post Construction Monitoring
- Stakeholder & Community Outreach/Engagement
- Debt financing
- Real property acquisition
- Bonds
 - May use funds to finance bonds issued by the District or Municipalities so long as the bond proceeds are used for Projects and Programs eligible for SCWP



Summary of Municipal Program Funds FY20-21 to FY22-23

| FY20-21 to FY22-23 | SCWP Municipal Program Funds |
|---|------------------------------|
| Total Tax Collection | \$334.6M |
| Total Budgeted in Annual Plans | \$306.5M |
| Total Expenditures in Annual Reports | \$168.1M |
| Cumulative Balance (Rollover to future FY) | \$166.5M |







Based on reported information from Completed Annual Plans and Reports as of 10/3/2024

Reported Municipal Activities Summary FY20-21 to FY22-23

571 Project and Program Activities for the Municipal Program

\$168.1M

Expenditures of SCW Municipal Program in first 3 years towards Projects

Number of Projects Constructed

Program Infrastructure Project

Projects

\$30.4

Cost Share towards Regional

Projects are being implemented across

61 MUNICIPALITIES

12

Total Number of Municipal Project Activities being implemented

160 Activities

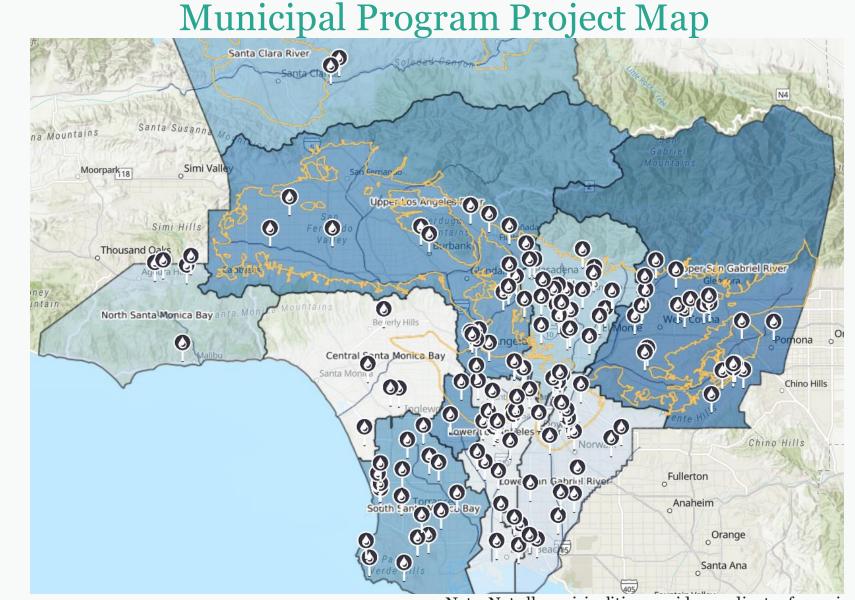
Municipal Program Activities are being implemented across



Total Reported Expenditures on all Activity Types



AGENDA ITEM 8



Note: Not all municipalities provide coordinates for projects and are not mapped

Safe, Clean Water Program

Municipal Program Reported Expenditures for Activities

| Municipal Activity Type | Program to Date (FY20-21 through FY22-23) | | |
|--|---|-------------------------|--|
| Municipal Activity Type | Number of Activities | Total SCWP Expenditures | |
| *Project Activities | 160 | \$83.9M | |
| Program | 335 | \$72.3M | |
| Operation & Maintenance | 65 | \$11.8M | |
| Post Construction Monitoring | - | - | |
| Stakeholder & Community Outreach/Engagement | 11 | \$0.14M | |
| Total | 571 | \$168.1 M | |
| *Includes Cost Share with Regional Program Projects | 20 | \$30.4M | |

• 12 Projects reported completing construction during the first 3 years of the program

Municipal Program – Maintenance of Effort

Current Definitions:

Ordinance

• Up to thirty percent (30%) of a Municipality's Municipal Program funds may be used to pay for costs and expenses incurred on or after November 6, 2018, related to the continuation of Programs implemented or the maintenance of Projects prior to November 6, 2018

| SCWP Fund Expenditures | Program to Date (FY20-21 to FY22-23) |
|---|--------------------------------------|
| New | \$102.1M (31%) |
| Existing | \$66.1M (20%) |
| Cumulative Balance (Rollover to future FY) | \$166.5M (49%) |
| Total Disbursements to Municipalities | \$334.6M (100%) |

Percentage of Municipalities Implementing an Activity towards SCWP Goals

| SCWP Goal | SCWP Goal Description | FY20-21 to FY22-23 |
|-----------|-------------------------------|-----------------------|
| А | Water Quality | 94% |
| В | Water Supply | 72% |
| С | Community Investment Benefits | 58% |
| D | Leverage Funding | 53% |
| E | Multi-Benefit Project | 73% |
| F | Nature-Based Solutions | 47% |
| G | Spectrum of Sizes | 53% |

Note: Municipalities self report project/program benefits and associated goals addressed

Reported information as of 10/3/2024

Safe, Clean Water Program

Percentage of Municipalities Implementing an Activity towards SCWP Goals

| SCWP Goal | SCWP Goal Description | FY20-21 to FY22-23 |
|-----------|--|-----------------------|
| Н | Adopt New Technology | 37% |
| Ι | Scientific Studies | 21% |
| J | Disadvantaged Community Investments | 34% |
| К | Provide Regional Program infrastructure funds benefiting Municipality | N/A |
| L | Adaptive Management | 70% |
| Μ | Green Jobs & Career Pathways | 64% |
| Ν | Ongoing Operations & Maintenance | 64% |

Note: Municipalities self report project/program benefits and associated goals addressed

Reported information as of 10/03/2024

Public Works Observations & Findings

- Some Municipalities with smaller disbursements are allowing funds to accumulate to fund larger projects/investments in the future
- Incorporation of new performance measures from MMS (based on expenditure type) will allow for additional insights in the future
- Some Municipalities will benefit from:
 - Additional support for administering and implementing their Municipal Program.
 - Enhanced guidance documents to set clearer definitions, requirements, and processes for the Municipal Program.
 - Improvement to reporting module to streamline, improve, and help Municipalities report benefits and BMP types for projects.
 - Active engagement with the Watershed Coordinators to align with strategies in the Strategic Outreach and Engagement Plans (SOEP).



SAFE CLEAN WATER PROGRAM

Watershed Planning and the Municipal Program



- Includes the compilation and analysis of funded projects and activities from the Municipal Program (and leveraged funding for Regional Program Projects) using available data
- For the Initial Plans, existing Municipal Program activities/projects are being used to assess Water Quality, Water Supply, and Community Investment Benefits, progress towards targets, and evaluate opportunity areas.
- Engagement with Municipalities (via WASCs and separate engagement and web surveys) is being be undertaken to augment available project data and further represent Municipal Program activities as part of the Adaptive Plans.



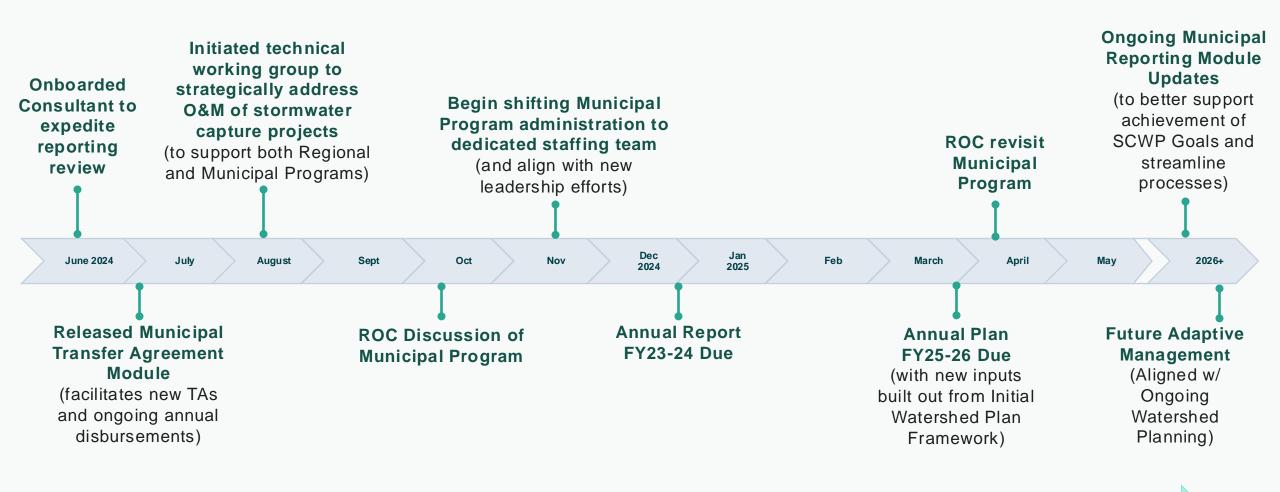
Watershed Planning Integration into the Municipal Program

Further engagement with other interested groups to get a variety of perspectives, include the following:

- A web-based survey will be distributed to Municipal representatives to obtain additional feedback
- MS4 LA Permit Group
- Watershed Coordinators
- League of Cities
- Other Municipalities may inform us through our watershed planning email: <u>watershedplanning@pw.lacounty.gov</u>

Additional Engagements above are being conducted to ensure cities are informed and participate in their respective WASC Water shed Planning Workshops

Tentative SCWP Municipal Program Adaptive Management Timeline



Adaptive Management

ROC's SCWP Biennial Progress Report

Observations & Findings for Municipal Program

- Staffing turnover rates at individual municipalities and exposure/understanding of the SCWP varies widely. Significant coordination and education are needed to facilitate timely and complete reporting and Transfer Agreements for the 86 municipalities.
- Streamlining of the Annual Plan and Annual Report procedures may allow for expedited processes.
- Expanding the functionality and user interfaces for the Municipal Reporting Module could support more in-depth insights into fund expenditures.
- Additional metrics and criteria, in alignment with the Metrics and Monitoring Study (MMS) could allow for more informative reporting towards Program Goals at the Municipal Program level.





Next Steps for Adaptive Management of Municipal Program

| Recommendations in Biennial Report | Status |
|---|---|
| Watershed Planning | Supplement definitions, establish key targets for Watershed Areas |
| Obtain additional dedicated resources to | SCWP Municipal Program is transitioning to a dedicated team being assembled to administer and support the Municipalities. |
| provide pro-active leadership | Onboarded consultant to assist in reviewing Municipal Program Reporting such as Annual Plans and Annual Reports. |
| Create/strengthen collaborative planning and co-funding with other agencies and organizations | Municipal Program team will assist in coordinating collaborative planning between municipalities as applicable. Watershed Coordinators have a co- funding database and resources available for use. |
| Coordinate between the Regional and Municipal programs | Watershed coordinators continue to proactively engage Municipalities in Regional Program and SCWP processes. Watershed planning is assessing further integration through opportunities and recommendations. |
| Evaluate recommendations that will result from the Metrics and Monitoring Study (MMS) | Study completed and presented. MMS data and recommendations are being built into the current watershed planning efforts. |

Next Steps for Adaptive Management of Municipal Program (Continued)

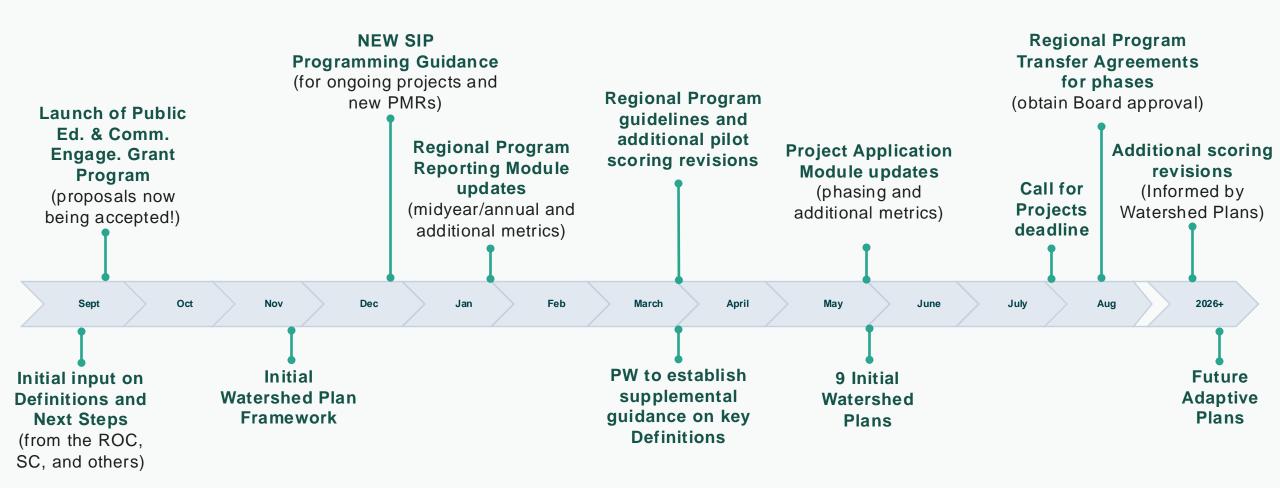
| Other Efforts | Desired Outcomes |
|--|---|
| Dedicated Public Works Municipal Program Team | Support municipalities with project identification, partnerships, development, and related activities, as well as integrate lessons learned from technical working group. |
| CWA/PLA Compliance | Enhance tools/processes to regularly communicate requirements and support/track compliance at key project stages. |
| SCW Portal modifications | Incorporation of new information stemming from ongoing Watershed Planning and ensure annual planning and reporting is aligned. |
| Municipal Program guidance | Update Municipal Program Handbook for municipalities to reflect updated definitions, performance measures, etc. |
| Municipal Program non-project activity study | Conduct study to identify and evaluate full spectrum of non-project activities to support development of new guidance |

ROC Biennial Progress Report Updates

| Recommendations | Status |
|--|--|
| Expedite watershed planning efforts | In progress |
| Establish DAC investment quantitative goals and develop a plan | Early performance measures are being incorporated into program (see 5/8 workbook), and additional evaluation/opportunities are included in watershed planning |
| Make strategic investments in workforce development programs | Dedicated team assessing options and coordinating with DEO |
| Revise Regional Program quarterly reporting to twice yearly | Ordinance amended on 5/21/24 (email blast sent out on 6/5/24) |
| Revise the process and timeline for the ROC to evaluate Goals and SIPs | 2024 monthly ROC schedule established; Strategy sessions completed; Routine 6-month look ahead incorporated into agendas |
| Evaluate recommendations from the Metrics and Monitoring Study (MMS) | Study completed; District implementing some recommendations and evaluating/utilizing others via watershed planning. MMS Info Session recording available online |



Tentative SCWP Adaptive Management Timeline



Watershed Planning Engagement / Adaptive Management

Tentative Six Month Look Ahead

2024

September 11

- Watershed Planning
- Introduce 6-month outlook

October 9

• Review/Discuss Municipal Program

November 13 (alternate location: Long Beach)

- Regional Program Reporting
- Scientific Studies Review and Discussion

December 11

10/9/2024

- Watershed Planning presentation on November Framework
- CWP Overview, Implementation Update, Interconnectivity of Initiatives

Standing Topics in all ROC Meetings:

- Status of Watershed Planning
- Status updates related to ROC Recommendations

2025

January 8

- Planning for 2025
- Detailed Biennial Report update

February 12

Workforce Development?

March 12

• Biennial Report session #1?

<u>April 9</u>

Revisit Municipal Program/Reporting?

Volunteers to help secure future alternate locations?



Thank you

QUESTIONS?

Contact the **Regional Oversight Committee Executive Clerk** Los Angeles County Public Works Hotline: 1-833-ASK-SCWP (7297)

<u>SCWP_ROC_ExecClerk@pw.lacounty.gov</u>

<u>Safe Clean Water LA - LA County's Safe Clean Water Program Website</u> <u>https://safecleanwaterla.org/</u>